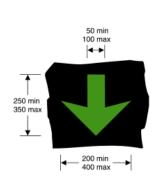
## SCHEDULE 10

## LANE CONTROL SIGNALS AND SIGNS

## PART I LANE CONTROL SIGNALS

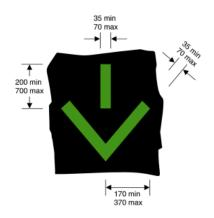
# SCHEDULE 10 PART I LANE CONTROL SIGNALS

Regulation 44




5001.1 Lane open to vehicular traffic

Item	
	P
1	Regulations: 12(6), 44
2	Directions: 7, 46, 56
3	Diagrams: None
4	Permitted variants: None



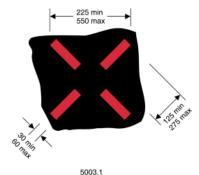
5001.2 Same as diagram 5001.1

Item	
1	Regulations: 12(6), 44
2	Directions: 7, 46, 56
3	Diagrams: None
4	Permitted variants: None



Lane closed to vehicular traffic

Item	
1	Regulations: 12(6), 44
2	Directions: 7, 46, 56
3	Diagrams: None
4	Permitted variants: None

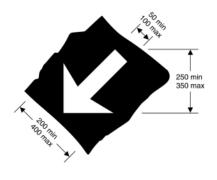


Same as diagram 5003

Item	
1	Regulations: 12(6), 44
2	Directions: 7, 46, 56
3	Diagrams: None
4	Permitted variants: None

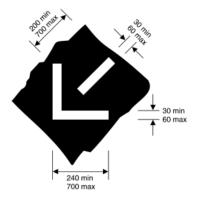
**Status:** This is the original version (as it was originally made). This item of legislation is currently only available in its original format.

## SCHEDULE 10 PART I LANE CONTROL SIGNALS (contd.)



Item	
1	Regulations: 12(6), 44
2	Directions: 7, 46, 56
3	Diagrams: None
4	Permitted variants: None

5005 Lane closed ahead and vehicular traffic should move to the next lane on the left



5005.1 Same as diagram 5005

Item	
1	Regulations: 12(6), 44
2	Directions: 7, 46, 56
3	Diagrams: None
4	Permitted variants: None