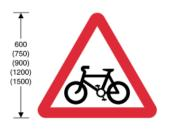
SCHEDULE 5

SIGNS FOR BUS, TRAM AND PEDAL CYCLE FACILITIES

SCHEDULE 5 SIGNS FOR BUS, TRAM AND PEDAL CYCLE FACILITIES

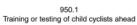




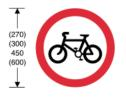


950 Cycle route ahead

Item	
1	Regulations: None
2	Directions: 21(1), 39(7)
3	Diagrams: 572, 573, 950.1
4	Permitted variants: Schedule 16, item 28
5	Illumination requirements: Schedule 17, item 1

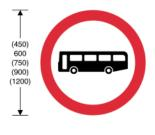


Item	
1	Regulations: None
2	Directions: 21(1), 39(7)
3	Diagrams: 950
4	Permitted variants: Schedule 16, items 3, 6, 11 "tests" may be varied to "training". "Child cycle tests" may be varied to "Cycles crossing" or "Cycle event"
5	Illumination requirements: Schedule 17, item 8



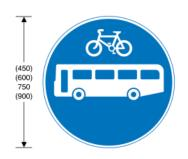
951 Riding of pedal cycles prohibited

ltem	
1	Regulations: None
2	Directions: 7, 8
3	Diagrams: None
4	Permitted variants: None
5	Illumination requirements: Schedule 17, items 4, 7



952 Buses prohibited

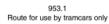
Item	
1	Regulations: 24
2	Directions: 7, 8, 21(1)
3	Diagrams: 620, 954.2
4	Permitted variants: None
5	Illumination requirements: Schedule 17, item 1



SCHEDULE 5 SIGNS FOR BUS, TRAM AND PEDAL CYCLE FACILITIES (contd.)

(450) (600) 750 (900)

¥



ltern	
1	Regulations: 10(1), 24
2	Directions: 7, 8, 18(1), 18(4), 20(1), 21(1)
3	Diagrams: 953.2, 1048.3, 1048.4
4	Permitted variants: The bus symbol may be varied to the local bus symbol shown in diagram 958. The cycle symbol may be omitted. The word "tax" in white letters may be added below the bus symbol
5	Illumination requirements: Schedule 17, item 1

953

Route for use by buses and pedal cycles only

Item	
1	Regulations: 10(1), 24
2	Directions: 7, 8, 18(1), 20(1), 21(1)
3	Diagrams: 953.2, 1048.2
4	Permitted variants: The bus symbol shown in diagram 953 or the local bus symbol shown in diagram 958 may be added below the tramcar symbol
5	Illumination requirements: Schedule 17, item 1



953.2 Explanatory plate for the signs shown in diagrams 953 and 953.1

ltem	
1	Regulations: None
2	Directions: 7, 20(1), 21(1)
3	Diagrams: 953, 953.1
4	Permitted variants: None
5	Illumination requirements: Schedule 17, item 8



953.3 Entrance to bus station, depot or garage

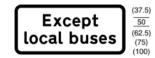
Item	
1	Regulations: 22
2	Directions: None
з	Diagrams: None
4	Permitted variants: None
5	Illumination requirements: Schedule 17, item 9

SCHEDULE 5 SIGNS FOR BUS, TRAM AND PEDAL CYCLE FACILITIES (contd.)



954 Buses excluded from restriction or prohibition conveyed by associated sign

ltem	
1	Regulations: 22
2	Directions: 7, 18(4), 21(1)
3	Diagrams: 606, 609, 612, 613, 616, 629, 629A, 629.1
4	Permitted variants: None
5	Illumination requirements: Schedule 17, item 8



954.2 Same as diagram 954 applying to local buses

Item	
1	Regulations: 22
2	Directions: 7, 18(4), 21(1)
3	Diagrams: 606, 609, 612, 613, 616, 629, 629A, 629.1, 952
4	Permitted variants: The legend may be on three lines
5	Illumination requirements: Schedule 17, item 8




954.3 Same as diagram 954 applying to buses and pedal cycles

ltem	
1	Regulations: 22
2	Directions: 7, 21(1), 21(2)
3	Diagrams: 606, 609, 612, 613
4	Permitted variants: The word "local" may be added before "buses". "buses and cycles" may be varied to "buses, taxis and cycles", "buses, taxis & cycles" or "buses and taxis"
5	Illumination requirements: Schedule 17, item 8



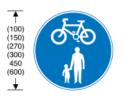
954.4 Same as diagram 954 applying to pedal cycles

Item	
1	Regulations: None
2	Directions: 7, 21(1), 21(2)
3	Diagrams: 606, 609, 612, 613, 816
4	Permitted variants: None
5	Illumination requirements: Schedule 17, item 8



SCHEDULE 5 SIGNS FOR BUS, TRAM AND PEDAL CYCLE FACILITIES (contd.)

SCHEDULE 5 SIGNS FOR BUS, TRAM AND PEDAL CYCLE FACILITIES (contd.)



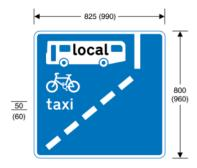
956 Route for use by pedal cycles and pedestrians only

ltem	
1	Regulations: None
2	Directions: 7, 8, 11, 18(1), 18(5), 21(1)
3	Diagrams: 1003, 1023, 1049, 1057, 2602.3
4	Permitted variants: None
5	Illumination requirements: Schedule 17, items 3, 7

(100) (150) (270) (300) 450 (600) ↓

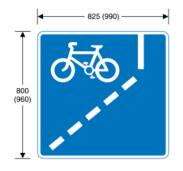
957 Route comprising two ways, separated by the marking shown in diagram 1049 or 1049.1 or by physical means, for use by pedal cycles only and by pedestrians only

Item	
1	Regulations: None
2	Directions: 7, 8, 11, 17, 18(1), 18(3), 18(5), 21(1), 33
3	Diagrams: 1003, 1023, 1049, 1049.1, 1057, 2602.3
4	Permitted variants: Symbols may be reversed in a mirror image
5	Illumination requirements: Schedule 17, items 3, 7



958
With-flow bus lane which pedal cycles
and taxis may also use ahead

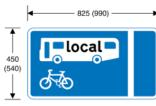
Item	
1	Regulations: 23, 24
2	Directions: 7, 17, 21(1)
3	Diagrams: 961, 1010
4	Permitted variants: The word "taxi" may be omitted. The local bus symbol may be varied to the bus symbol shown in diagram 960
5	Illumination requirements: Schedule 17, item 4



958.1 With-flow cycle lane ahead

Item	
1	Regulations: None
2	Directions: 7, 17, 21(1)
3	Diagrams: 961, 1009
4	Permitted variants: None
5	Illumination requirements: Schedule 17, item 4

SCHEDULE 5 SIGNS FOR BUS, TRAM AND PEDAL CYCLE FACILITIES (contd.)



Regulations: 23, 24

Directions: 7, 11, 17, 18(3), 21(1)

Permitted variants: The local bus symbol may be varied to the bus symbol shown in diagram 960. The word "tax" in while letters may be added alongside the cycle symbol

Illumination requirements: Schedule 17, item 4

Diagrams: 961, 1048, 1049

Item 1

2

з

4

5

ltem 1

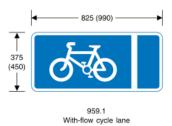
2

3

4

5

959 With-flow bus lane which pedal cycles may also use Note: Any vehicle may enter the bus lane to stop, load or unload where this is not prohibited



 Item
 Image: Provide state state

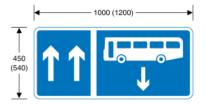
 1
 Regulations: None

 2
 Directions: 7, 11, 17, 18(1), 18(3), 18(5), 21(1)

 3
 Diagrams: 961, 1049, 1057

 4
 Permitted variants: None

 5
 Illumination requirements: Schedule 17, item 4



960

Contra-flow bus lane

Note: Any vehicle may enter the bus lane to stop, load or unload where this is not prohibited

Regulations: 23, 24

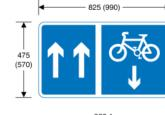
Directions: 7, 11, 17, 18(3)

Diagrams: 1048, 1048.1, 1049

Permitted variants: Schedule 16, item 16

Permitted variants: Schedule 16, item 16 The cycle symbol shown in diagram 959 may be added below the bus symbol and the downward pointing arrow moved towards the right. The bus symbol may be varied to the local bus symbol shown in diagram 959

Illumination requirements: Schedule 17, item 4



960.1 Contra-flow cycle lane

Item	
1	Regulations: None
2	Directions: 7, 11, 17, 18(1), 18(3), 18(5)
3	Diagrams: 1003, 1023, 1049, 1057
4	Permitted variants: Schedule 16, item 16
5	Illumination requirements: Schedule 17, item 4



SCHEDULE 5 SIGNS FOR BUS, TRAM AND PEDAL CYCLE FACILITIES (contd.)

€25 (990) Mon - Fri 7 - 10 am 4.00 - 6.30 pm 50 (60)

961 Times of operation of a bus lane or cycle lane

ltem	
1	Regulations: None
2	Directions: 7, 11, 21(1)
3	Diagrams: 958, 958.1, 959, 959.1
4	Permitted variants: Schedule 16, item 38
5	Illumination requirements: Schedule 17, item 4



962 Bus lane on road at junction ahead

Item	
1	Regulations: 23, 24
2	Directions: 7
3	Diagrams: None
4	Permitted variants: Schedule 16, items 13, 14, 28, 38 Where the arrow is ornitted the word "lane" shall be varied to "lanes". When the arrow is reversed the symbol must be reversed
5	Illumination requirements: Schedule 17, item 4



962.1 Cycle lane on road at junction ahead or cycle track crossing road

ltem	
1	Regulations: None
2	Directions: None
3	Diagrams: None
4	Permitted variants: Schedule 16, items 13, 14, 28, 38 "lane" may be varied to "track". Where the arrow is omitted "lane" shall be varied to "lanes", "track" or "tracks". When the arrow is reversed the symbol must be reversed
5	Illumination requirements: Schedule 17, item 4



962.2 Contra-flow bus lane which pedal cycles may also use on road at junction ahead

Item	
1	Regulations: 23, 24
2	Directions: 7
3	Diagrams: None
4	Permitted variants: Schedule 16, items 13, 14, 28, 38 Where the arrow is omitted the word "lane" shall be varied to "lanes" and the symbols reversed
5	Illumination requirements: Schedule 17, item 4

SCHEDULE 5 SIGNS FOR BUS, TRAM AND PEDAL CYCLE FACILITIES (contd.)



Item	
1	Regulations: 23, 24
2	Directions: 7
3	Diagrams: None
4	Permitted variants: Schedule 16, item 28 "RIGHT" may be varied to "LEFT" or "BOTH WAYS". "LANE" may be varied to "LANES"
5	Illumination requirements: Schedule 17, item 9



963.2 Contra-flow bus lane which pedal cycles may also use with traffic proceeding from right (Sign for pedestrians)

ltem	
1	Regulations: 23, 24
2	Directions: 7
3	Diagrams: None
4	Permitted variants: Schedule 16, item 28 "RIGHT" may be varied to "LEFT" or "BOTH WAYS". "LANE" may be varied to "LANES"
5	Illumination requirements: Schedule 17, item 9



963.1 Cycle lane with traffic proceeding from right (Sign for pedestrians)

Item	
1	Regulations: None
2	Directions: None
з	Diagrams: None
4	Permitted variants: Schedule 16, item 28 "RIGHT" may be varied to "LEFT" or "BOTH WAYS". "LANE" may be varied to "LANES" or "TRACK"
5	Illumination requirements: Schedule 17, item 9



963.3 Tramway with traffic proceeding in both directions (Sign for pedestrians)

Item	
1	Regulations: None
2	Directions: 7
3	Diagrams: None
4	Permitted variants: "BOTH WAYS" may be varied to "LEFT" or "RIGHT"
5	Illumination requirements: Schedule 17, item 9

ltem

2

з

4

5

Regulations: 23

Diagrams: 1050

Directions: 7, 10(1), 18(3)

Permitted variants: None

Status: This is the original version (as it was originally made). This item of legislation is currently only available in its original format.

SCHEDULE 5 SIGNS FOR BUS, TRAM AND PEDAL CYCLE FACILITIES (contd.)



964

End of bus lane

Illumination requirements: Schedule 17, item 4



965 End of cycle lane, track or route

Item	
1	Regulations: None
2	Directions: 18(1)
3	Diagrams: 1057, 1058
4	Permitted variants: None
5	Illumination requirements: Schedule 17, item 9

(440) 550 (300) 375

967 Route recommended for pedal cycles on the main carriageway of a road

Item	
1	Regulations: None
2	Directions: 18(1)
3	Diagrams: 1004, 1004.1, 1057
4	Permitted variants: None
5	Illumination requirements: Schedule 17, item 9

966 Pedal cyclists to dismount at the end of, or at a break in, a cycle lane, track or route

ltem	
1	Regulations: None
2	Directions: None
3	Diagrams: None
4	Permitted variants: None
5	Illumination requirements: Schedule 17, item 9

SCHEDULE 5 SIGNS FOR BUS, TRAM AND PEDAL CYCLE FACILITIES (contd.)





968 Parking place for pedal cycles

ltern	
1	Regulations: None
2	Directions: None
3	Diagrams: None
4	Permitted variants: None
5	Illumination requirements: Schedule 17, item 9



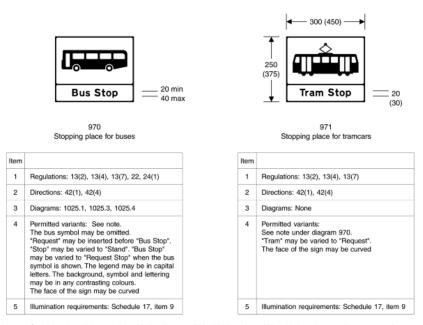
Item	
1	Regulations: None
2	Directions: None
3	Diagrams: None
4	Permitted variants: None
5	Illumination requirements: Schedule 17, item 9



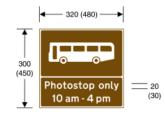
969 Parking place for buses

Item	
1	Regulations: 24(1)
2	Directions: 7, 25
з	Diagrams: 1028.3
4	Permitted variants: None
5	Illumination requirements: Schedule 17, item 4

SCHEDULE 5 SIGNS FOR BUS, TRAM AND PEDAL CYCLE FACILITIES (contd.)



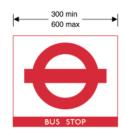
Note: Supplementary plates may be added to diagrams 970 - 973.3 to give additional information, e.g. bus route numbers, the name of the stopping place or boarding point and a reference to a telephone enquiry line



972 Stopping place for buses used for carrying tourists to allow passengers to take photographs

Item	
1	Regulations: 24(1)
2	Directions: 42(1), 42(4)
3	Diagrams: None
4	Permitted variants: Schedule 16, item 38 See note under diagram 970. The face of the sign may be curved
5	Illumination requirements: Schedule 17, item 9

SCHEDULE 5 SIGNS FOR BUS, TRAM AND PEDAL CYCLE FACILITIES (contd.)



973.2

Stopping place for buses operated by or on behalf of or under agreement with Transport for London

Item 1 Re

2

3

4

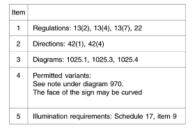
5

5



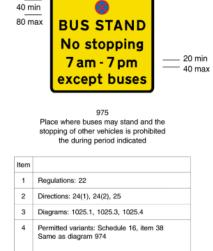
973.3 Same as diagram 973.2

Regulations: 13(2), 13(4), 13(7), 22
Directions: 42(1), 42(4)
Diagrams: 1025.1, 1025.3, 1025.4
Permitted variants: See note under diagram 970. "BUS STOP" may be varied to "BUS STAND". The face of the sign may be curved
Illumination requirements: Schedule 17, item 9





during the period indicated	
Item	
1	Regulations: 22
2	Directions: 24(1), 24(2), 25
3	Diagrams: 1025.1, 1025.3, 1025.4
4	Permitted variants: Schedule 16, item 38 "except buses" may be varied to "except local buses"
5	Illumination requirements: Schedule 17, item 4



5 Illumination requirements: Schedule 17, item 4

SCHEDULE 5 SIGNS FOR BUS, TRAM AND PEDAL CYCLE FACILITIES (contd.)

	400 (500) (600) 400 (500) (600)
ltem	
1	Regulations: None
2	Directions: None
3	Diagrams: None
4	Permitted variants: The numeral '30" may be varied. Other information may be substituted for '30" in accordance with the requirements of Her Majesty's Railway Inspectorate. The background, border, symbol and lettering may be in any colour in accordance with the requirements of Her Majesty's Railway Inspectorate
5	Illumination requirements: Schedule 17, item 9
_	